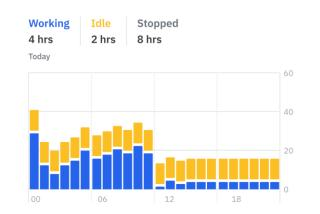
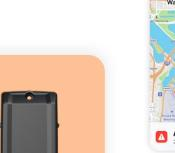


### **Unlock the full potential** of your connected fleet





Alarm Type:	Alarm by geofence	<ul> <li>Alarm by point</li> </ul>
	<ul> <li>Alarm by zone</li> </ul>	<ul> <li>Alarm by inputs</li> </ul>
	<ul> <li>Alarm by movement.</li> </ul>	<ul> <li>Alarm by unit state</li> </ul>
	<ul> <li>Alarm by temperature</li> </ul>	<ul> <li>Alarm by input voltage</li> </ul>
Name of the alarm:		
I want to be no	tified when the unit moves away fr	om its current position.
200 meters	~	
200 meters	v	
	ens to be notified	
Select the pers	ons to be notified	
Select the pers	sens to be notified	
Select the pers Email: System alert:	select	
Select the pers Email: System alert:	sens to be notified Select Select Select	





**•** <>



Washington	
Nemoral National Mail	CAPITOL UNCOLN ASNE
D Remarker of Courses	Supremast
	ANACOSTIA-
terati Scoper Washington	Cythe
Attention	Y



Good (437)



T0238782 Liebherr • Excavator • T144H





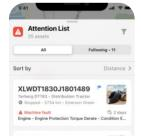
10.40

Alarm Triggered Alarm Fuel Level 20%

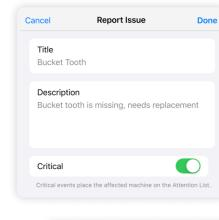
#### The Ecosystem

To enable anyone to eliminate downtime, we have created an ecosystem of a that connects every stakeholder in our industry. With seamless technology working for you, all challenges are turned into possibilities for better processes and a bigger bottom line.





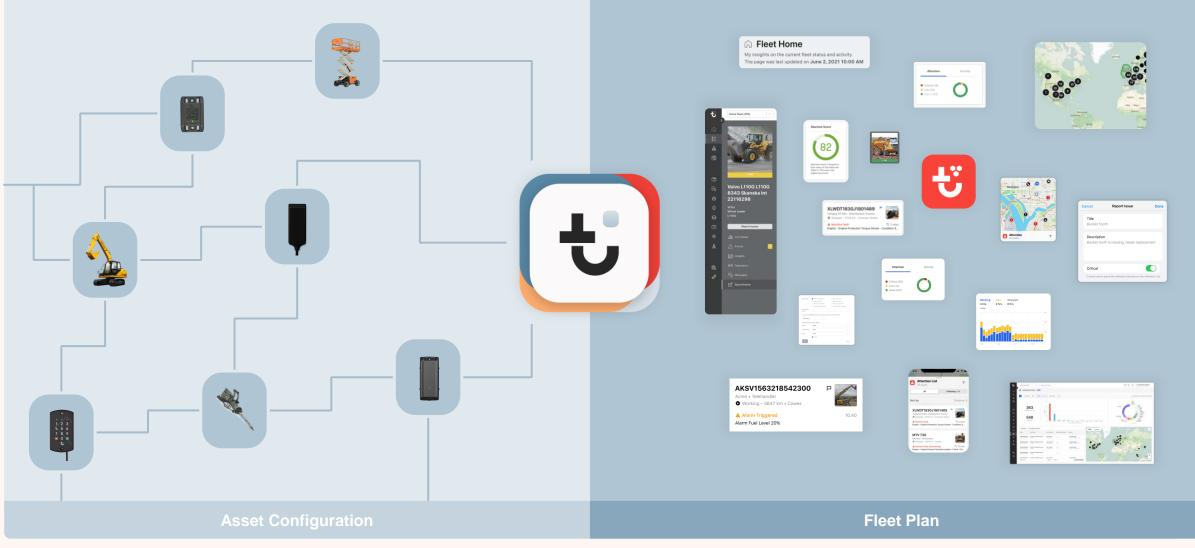
MTV 730	mile
Manitou · Telehandier O Stopped - 5647 km · Cowes	
Machine fault (fluctuating)	🖏 10 days
Engine - Engine Exhaust Gas Recirculation 1	1 Valve 1 Co





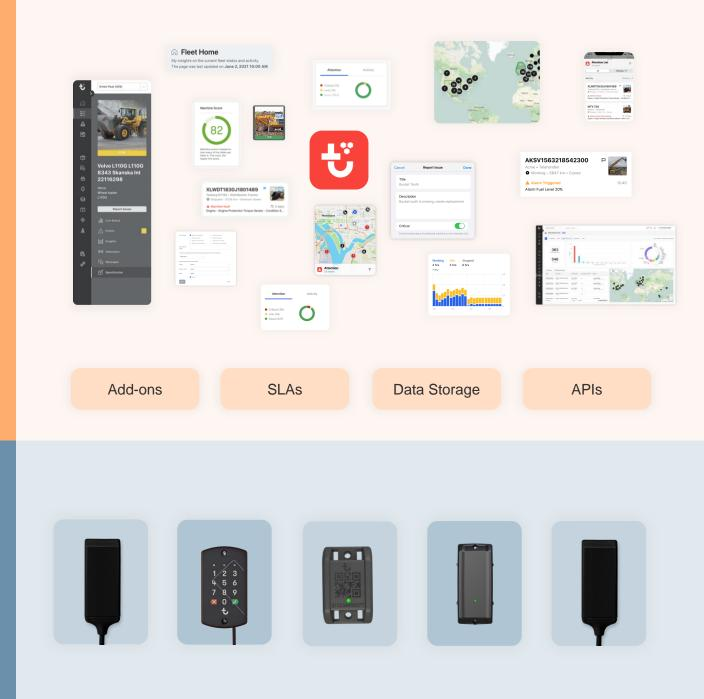
ť	Entire Fleet (548)	Q. Search your fleet
ے ا	III Underutilized Assets	3
:= &	Y Asset Type Type Perio	el Last 7 days   Hour Interval   Zane
2		400
	363	300
٢	Underutilized assets	
Fo		and
÷¢÷	548	100
战	Total assets	
Ö		0 0-2 2-4 4-6 6-8 8-10 10-12 12-14 14-16 16-18 18-20 20-3 Avg. Operating Hours per Day

## Tailored plans to unlock the full potential of your connected fleet



Unlock your fleet connectivity ambition

Achieve your desired business outcome



#### Tailored plans to unlock the full potential of your connected fleet to eliminate downtime

- Next-level fleet management capabilities and user experience: new analytics and insights services
- Solution can scale up and down: with add-on apps and services, incl. consulting and configuration services
- Build for the ecosystem via extendable platform: access to custom, branded app development kits
- Standard service-Level Agreements included in price plans

Asset configuration with multiple categories and telematics capabilities

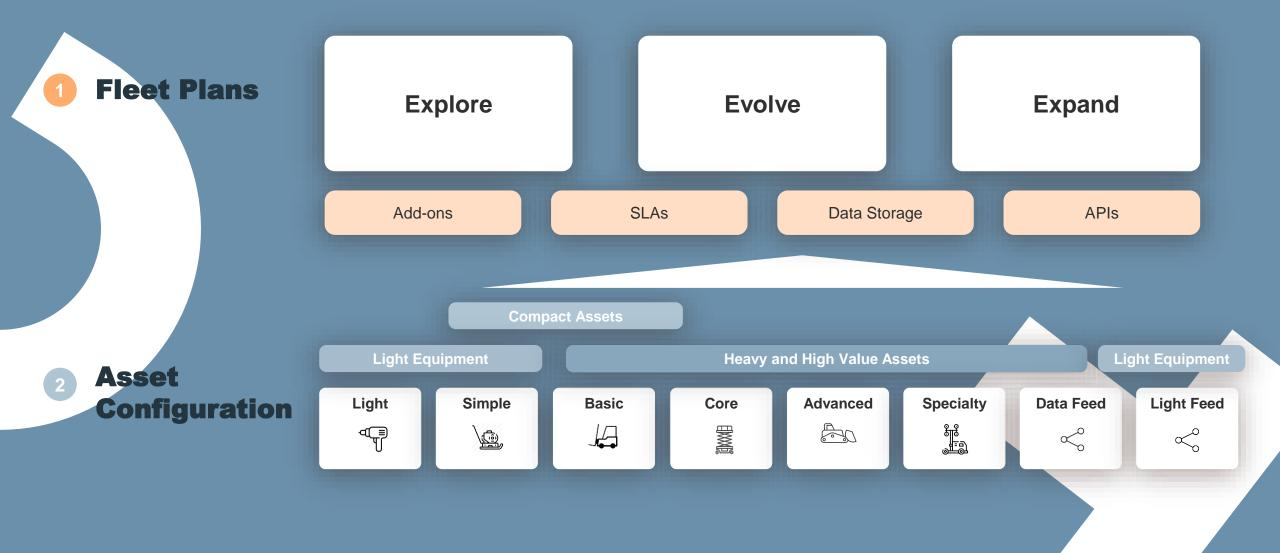
- Differentiation by machine type: 8 asset classes for optimal data output
- Flexible combination of asset plans: Mix and match different telematics configurations
- Connect more, save more: Total connected fleet volume discount

Mixed Fleet Suite

Fleet Plan

# Asset configuration

## Unlock the value of your machine data in new ways and accelerate your journey to eliminate downtime.



Contractor

## The Plans to Eliminate Downtime

Unlock the full potential of your fleet and connect every move on your site to increase efficiency, eliminate downtime and advance data-driven operations.

## Fleet Plan Explore

Manage your entire fleet, reduce theft and understand usage from reporting

Centralize your equipment data from mixed solutions to manage your fleet. Use tracking and reporting to understand usage, reduce the risk of stolen and lost assets and to reduce downtime.

- Get an overview of all your tools and machines to manage inventory and prevent theft
- Manage resources, jobsite inventory and idle time using usage and activity reports

#### Fleet Plan

#### **Evolve**

#### Evolve your digital footprint across job sites and reduce downtime.

Right-size your fleet and connect every move on your site with extensive reporting on fleet performance. Efficiently reduce downtime using remote diagnostics and service scheduling.

- Reduce idling and downtime through accurate servicing enabled from remote diagnostics and service scheduling
- Extensive reporting functions across fleet performance, machine utilization and operations
- Proactively receive important alerts to drive machine uptime and operator safety

#### Fleet Plan Expand

Make better and efficient data-driven decisions to further reduce downtime.

Make digitization an integral part of your business. Leverage powerful apps and custom reports that optimize uptime, drive proactive service and enable emission reporting.

- Optimize fleet composition to maximize productivity, fleet health and reliability
- Comply with jobsite emissions monitoring requirements, while reducing fuel waste
- Capture revenue from subcontractors for on-site rental scenarios
- Enable add-on apps, custom reports and integrations to meet specific business needs

Fleet Owner Add-ons

## **Customize your solution** with additional services

Unlock the value of your equipment data in new ways and extract the full value from their telematics solution via available Add-ons

#### Add-ons

#### General

- **Configuration services** to adjust and configure solution components to meet individual needs and setup of customers
- Custom apps built on the TU platform to meet customers' needs or launching customer apps for integrating
- Consulting services\* on integrations, solution setup and how to best leverage insights driven from telematics
- Single Sign-on (SSO)
   Provide users with a faster and better
   experience as they're able to access
   Trackunit Manager instantly and
   securely.

## Add-ons Fleet Owners

- Emission reporting Generates automated actionable and transparent reporting on emissions, CO2 footprint and other relevant components for compliance and reduce impact
- My Network Resolve your fleet connectivity issues to increase ROI

Available add-ons for Fleet Owners

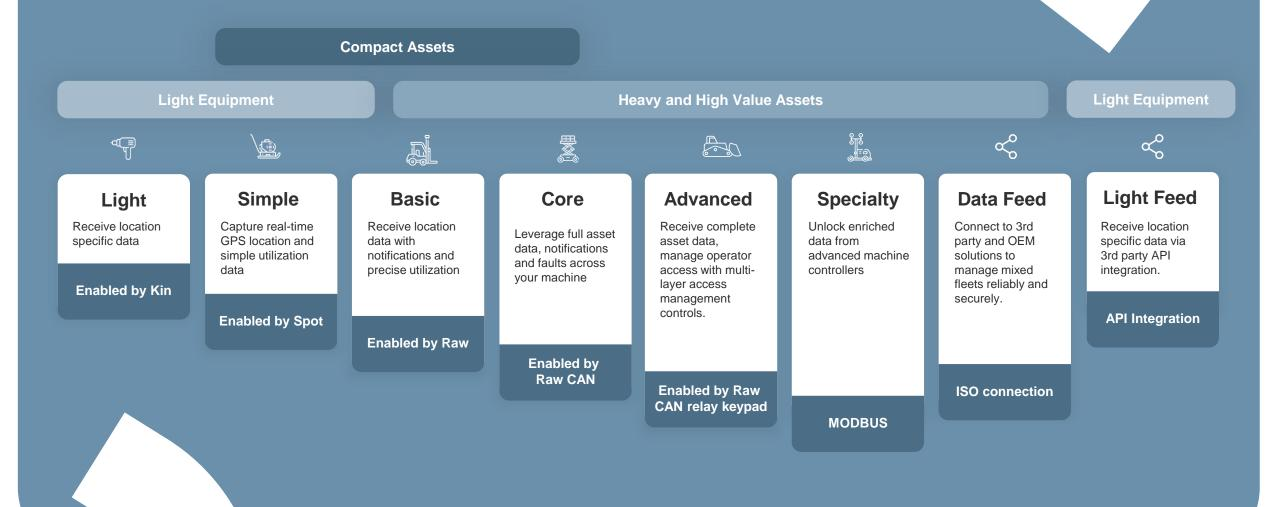
# Tailored plans to unlock the full potential of your connected fleet

		add-ons <b>Explore</b> Track, manage and safeguard your entire fleet.	add-ons <b>Evolve</b> Connect with your equipment and customers like never before	add-ons <b>Expand</b> Maximize revenue opportunities via new efficiencies and customer loyalty.
General	Configuration services	-	•	•
		-	-	+
		-	-	+
	Single Sign-on (SSO)	-	•	
Fleet specific		-	•	
		-	•	+

#### Tailored plans to unlock the full potential of your connected fleet

Fleet owner software subscription plans		Explore Track, manage and safeguard your entire fleet.	Evolve Connect with your equipment and customers like never before	<b>Expand</b> Maximize revenue opportunities through new efficiencies and customer loyalty.	
Protect equipment and	Incident report	√	$\checkmark$	√	
operators	Theft alerts	Site based alerts and device tampering	Movement-based theft alerts	Movement-based theft alerts	
	Access Management	Simple access management	Access management integration	Scaled access distribution	
	Pre-check inspections	-	√ (Soon)	√ (Soon)	
Seamlessly manage	Fleet list/map overviews	$\checkmark$	$\checkmark$	$\checkmark$	
assets and equipment	Site-based equipment status	$\checkmark$	$\checkmark$	$\checkmark$	
	Inventory overview (app)	$\checkmark$	$\checkmark$	$\checkmark$	
Optimize business via	Usage-based reporting	Utilization, Exception and Activity Report	$\checkmark$	$\checkmark$	
insights	Route on map and trips	$\checkmark$	$\checkmark$	$\checkmark$	
	High impact detection	Impact data as Machine Insight	Impact alerts (Coming)	Impact alerts (Coming)	
	Operator based reporting	Operations and Trip report	$\checkmark$	$\checkmark$	
	Operational data alerts	-	$\checkmark$	$\checkmark$	
	Utilization (app)	-	$\checkmark$	$\checkmark$	
	Exceptions (app)	-	$\checkmark$	$\checkmark$	
	Custom reports*	-		√*	
	Downtime index	-		1	
Impact and drive sustainability	Emissions Reporting (app)	-	Add-on	V	
Enable service &	Service management	Utilize OEM service plans	Service your entire fleet	Pro-active service execution	
maintenance	Machine Insights	8 days	$\checkmark$	$\checkmark$	
	Issue reporting	$\checkmark$	$\checkmark$	$\checkmark$	
	Event log	$\checkmark$	$\checkmark$	$\checkmark$	
	Extended specifications	Subset	All incl. documents	All incl. documents	
Ensure health of telematics	Connecivity alerting	✓	$\checkmark$	$\checkmark$	
Empower your solution	Role based access	$\checkmark$	√	√	
	Share & Transfer	$\checkmark$	$\checkmark$	√	
	Audit log	-	$\checkmark$	√	
	Single sign-on**	-	Add-on**	√**	
Export and access data	Access and export data (APIs and interface)	1 year	1 year	1 year	
Support and expert advice	Service Level Agreement	Standard	Standard	Standard	

## **t** Asset Configuration



## Asset Configuration - Defined to support full range of various light and compact equipment types

ł

Asset Category			<u> </u>			See See	Å	Š
	Light	Simple	Basic	Core	Advanced	Specialty	Data Feed	Light Feed
	Receive location specific data	Capture real-time GPS location and simple utilization data	Receive location data with notifications and precise utilization	Leverage full asset data, notifications and faults across your machine	Receive complete asset data, remotely manage access incl. local physical authentication	Unlock enriched data from advanced machine controllers	Connect to 3rd party and OEM solutions to manage mixed fleets reliably and securely.	Receive location specific data via 3rd party API integration.
					+ Allow for remote access			
Locate and track your machines								
Location incl. historic movement	∼ (proximity)	(~ (low res)	$\checkmark$	$\checkmark$	$\checkmark$	$\checkmark$	Data richness	Data richness
Route and trips		-	$\checkmark$	$\checkmark$	$\checkmark$	$\checkmark$	and feature	and feature
Protect equipment and operators							availability depending on	availability depending on
Theft alerts	(~ (low res)	(~ (low res)	$\checkmark$	$\checkmark$	$\checkmark$	$\checkmark$	ISO feed	data feed
Alerts	-	-	Standard	Advanced	Advanced	Advanced	characteristics	characteristics
Access Management	-	-	-	-	Digital + Physical			
Machine faults	-	-	-	$\checkmark$	$\checkmark$	$\checkmark$		
Operating hours	∼ (proximity)	~ (proximity)	$\checkmark$	$\checkmark$	$\checkmark$	$\checkmark$		
Extract data and insights								
Data points extracted (machine insights)	Device	Device	Device	Asset	Asset + Operator	Asset		
Fault codes (CAN faults)	-	-	-	$\checkmark$	$\checkmark$	$\checkmark$		
Idle monitoring	-	-	-	$\checkmark$	$\checkmark$	$\checkmark$		
IoT Device enabler	Kin	Spot	Raw	Raw CAN	<b>Raw</b> CAN, Relay, Keypad	MODBUS	ISO connection	API Integration

Service Level Agreements

# Enabling you to get the most out of our products and solutions

		Standard included in Fleet Plan	Premium
Self-service knowledge base	Access to Trackunit Help Center, Webinars, Developer Hub, and Product Updates		
Trackunit Community	Unlimited one-to-many and peer-to-peer support and best practice sharing		
Guaranteed uptime	Guaranteed uptime of Trackunit system and services	-	99,8%
	Channels and availability	Regional business hours Email Phone	EMEA + North America Business Hours Email Phone
	Ticket/Email Response time	Critical issues < 2 business hours Non-critical issues < 16 business hours	Critical issues < 30 minutes Non-critical issues < 4 hours
Customer support	Phone Response time	Direct call < 5 minutes Callback < 2 hours	Direct call < 60 seconds Callback < 15 minutes
	Customer Account Administration	-	Account Implementation Asset Management NRU Assistance
	Service credit	-	
Customer Success	Work closely with our expert CSMs to identify business needs, drive adoption, and help maximize business value		